APPENDIX I The Domain Name System

William Stallings

Copyright 2012

I.1	DOMAIN NAMES	2
I.2	THE DNS DATABASE	5
I.3	DNS OPERATION	9
	The Server Hierarchy	12
	Name Resolution	14
	DNS Messages	15

Copyright 2014 Supplement to *Computer Security, Third Edition* Pearson 2014 http://williamstallings.com/ComputerSecurity The Domain Name System (DNS) is a directory lookup service that provides a mapping between the name of a host on the Internet and its numerical address. DNS is essential to the functioning of the Internet. It is defined in RFCs 1034 and 1035.

Four elements comprise the DNS:

- **Domain name space:** DNS uses a tree-structured name space to identify resources on the Internet.
- **DNS database:** Conceptually, each node and leaf in the name space tree structure names a set of information (e.g., IP address, type of resource) that is contained in a resource record (RR). The collection of all RRs is organized into a distributed database.
- **Name servers:** These are server programs that hold information about a portion of the domain name tree structure and the associated RRs.
- **Resolvers:** These are programs that extract information from name servers in response to client requests. A typical client request is for an IP address corresponding to a given domain name.

In the next two sections, we examine domain names and the DNS database, respectively. We then describe the operation of DNS, which includes a discussion of name servers and resolvers.

I.1 DOMAIN NAMES

The IP address provides a way of uniquely identifying devices attached to the Internet. This address is interpreted as having two components: a network number, which identifies a network on the Internet, and a host address, which identifies a unique host on that network. The practical use of IP addresses presents two problems:

- 1. Routers devise a path through the Internet on the basis of the network number. If each router needed to keep a master table that listed every network and the preferred path to that network, the management of the tables would be cumbersome and time consuming. It would be better to group the networks in such a way as to simplify the routing function.
- 2. The 32-bit IPv4 address is usually written as four decimal numbers, corresponding to the four octets of the address. This number scheme is effective for computer processing but is not convenient for users, who can more easily remember names than numerical addresses.

These problems are addressed by the concept of **domain**. In general terms, a domain refers to a group of hosts that are under the administrative control of a single entity, such as a company or government agency. Domains are organized hierarchically, so that a given domain may consist of a number of subordinate domains. Names are assigned to domains and reflect this hierarchical organization.

Figure I.1 shows a portion of the domain naming tree. At the very top level are a small number of domains that encompass the entire Internet. Additionally, at the top level are various country codes, such as us (United States), cn (People's Republic of China), and br (Brazil). Table I.1 lists some non-country top-level domains. Each subordinate level is named by prefixing a subordinate name to the name at the next highest level. For example,

- edu is the domain of college-level U.S. educational institutions.
- mit.edu is the domain for M.I.T. (Massachusetts Institute of Technology)
- csail.mit.edu is the domain for the MIT Computer Science and Artificial Intelligence Laboratory.

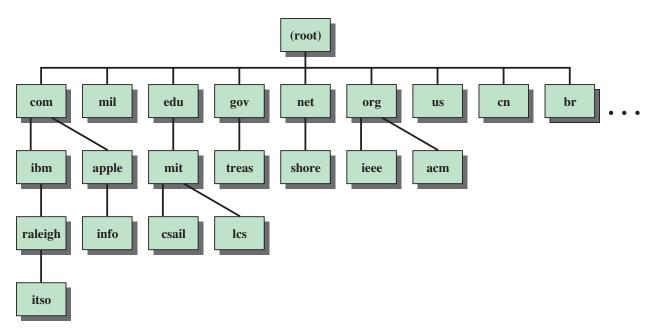


Figure I.1 Portion of Internet Domain Tree

As you move down the naming tree, you eventually get to leaf nodes that identify specific hosts on the Internet. These hosts are assigned Internet addresses. Domain names are assigned hierarchically in such a way that every domain name is unique. At a top level, the creation of new toplevel names and the assignment of names and addresses are administered by the Internet Corporation for Assigned Names and Numbers (ICANN). The actual assignment of addresses is delegated down the hierarchy. Thus, the mil domain is assigned a large group of addresses. The U.S. Department of Defense (DoD) then allocates portions of this address space to various DoD organizations for eventual assignment to hosts.

For example, the main host at MIT, with a domain name of mit.edu, has the IP address 18.7.22.69. The subordinate domain csail.mit.edu has the IP address 128.30.2.121.¹

You should be able to demonstrate the name/address function by connecting your Web browser to your local ISP's Web server. The ISP should provide a ping or nslookup tool that allows you to enter a domain name and retrieve an IP address. Such a tool is typically available on user operating systems as well.

D ·			
Domain	Contents		
com	Commercial organizations		
edu	Educational institutions		
gov	U.S. federal, state, and local government agencies		
mil	U.S. military		
net	Network support centers, Internet service providers, and other network-related organizations		
org	Nonprofit organizations		
us	U.S. state and local government agencies, schools, libraries, and museums		
country code	ISO standard 2-letter identifier for country-specific domains (e.g., au, ca, uk)		
biz	Dedicated exclusively for private businesses		
info	Unrestricted use		
name	Individuals, for email addresses and personalized domain names.		
museum	restricted to museums, museum organizations, and individual members of the museum profession		
coop	Member-owned cooperative organizations, such as credit unions		
aero	Aviation community		
pro	Medical, legal, and accounting professions		
arpa	Address and routing parameter area; used for technical infrastructure purposes, such as reverse domain name resolution		
int	International organizations		

Table I.1 Top-Level Internet Domains

I.2 THE DNS DATABASE

DNS is based on a hierarchical database containing resource records

(RRs) that include the name, IP address, and other information about hosts.

The key features of the database are as follows:

- Variable-depth hierarchy for names: DNS allows essentially unlimited levels and uses the period (.) as the level delimiter in printed names, as described earlier.
- **Distributed database:** The database resides in DNS servers scattered throughout the Internet and private intranets.
- Distribution controlled by the database: The DNS database is divided into thousands of separately managed zones, which are managed by separate administrators. The database software controls distribution and update of records.

Using this database, DNS servers provide a name-to-address directory service for network applications that need to locate specific servers. For example, every time an e-mail message is sent or a Web page is accessed, there must be a DNS name lookup to determine the IP address of the e-mail server or Web server.

Figure I.2 shows the structure of a RR. It consists of the following elements:

- **Domain Name:** Although the syntax of domain names in messages, described subsequently, is precisely defined, the form of the domain name in a RR is described in general terms. In essence, the domain name in a RR must correspond to the human-readable form, which consists of a series of labels of alphanumeric characters or hyphens, with each pair of labels separated by a period.
- **Type:** Identifies the type of resource in this RR. The various types are listed in Table I.2.
- **Class:** Identifies the protocol family. The only commonly used value is IN, for the Internet.

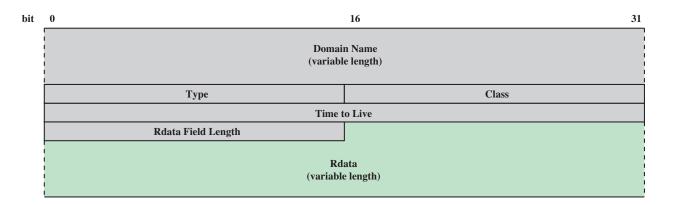


Figure I.2 DNS Resource Record Format

- **Time to Live:** Typically, when a RR is retrieved from a name server, the retriever will cache the RR so that it need not query the name server repeatedly. This field specifies the time interval that the RR may be cached before the source of the information should again be consulted. A zero value is interpreted to mean that the RR can only be used for the transaction in progress and should not be cached.
- Rdata Field Length: Length of the Rdata field in octets.
- Rdata: A variable length string of octets that describes the resource. The format of this information varies according to the type of the RR. For example, for the A type, the Rdata is a 32-bit IPv4 address, and for the CNAME type, the Rdata is a domain name.

Туре	Description
А	A host address. This RR type maps the name of a system to its IPv4 address.
	Some systems (e.g., routers) have multiple addresses, and there is a separate RR
	for each.
AAAA	Similar to A type, but for IPv6 addresses.
CNAME	Canonical name. Specifies an alias name for a host and maps this to the
	canonical (true) name.
HINFO	Host information. Designates the processor and operating system used by the
	host.
MINFO	Mailbox or mail list information. Maps a mailbox or mail list name to a host
	name.
MX	Mail exchange. Identifies the system(s) via which mail to the queried domain
	name should be relayed.
NS	Authoritative name server for this domain.
PTR	Domain name pointer. Points to another part of the domain name space.
SOA	Start of a zone of authority (which part of naming hierarchy is implemented).
	Includes parameters related to this zone.
SRV	For a given service provides name of server or servers in domain that provide
	that service.
ТХТ	Arbitrary text. Provides a way to add text comments to the database.
WKS	Well-known services. May list the application services available at this host.

Table I.2 Resource Record Types

Note: The SRV RR type is defined in RFC 2782

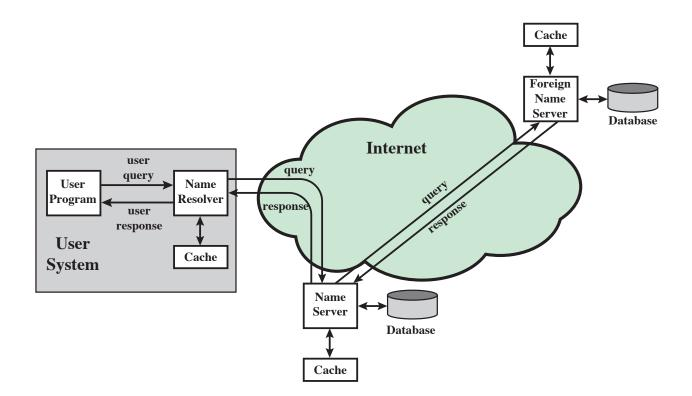


Figure I.3 DNS Name Resolution

I.3 DNS OPERATION

DNS operation typically includes the following steps (Figure I.3):

- **1.** A user program requests an IP address for a domain name.
- **2.** A resolver module in the local host or local ISP queries a local name server in the same domain as the resolver.
- 3. The local name server checks to see if the name is in its local database or cache, and, if so, returns the IP address to the requestor. Otherwise, the name server queries other available name servers, if necessary going to the root server, as explained subsequently.

- 4. When a response is received at the local name server, it stores the name/address mapping in its local cache and may maintain this entry for the amount of time specified in the time to live field of the retrieved RR.
- **5.** The user program is given the IP address or an error message.

The results of these behind-the-scenes activities are seen by the user in a way illustrated in Figure I.4. Here, a user issues a Telnet connection request to locis.loc.gov. This is resolved by DNS to the IP address of 140.147.254.3.

The distributed DNS database that supports the DNS functionality must be updated frequently because of the rapid and continued growth of the Internet. Further, the DNS must cope with dynamic assignment of IP addresses, such as is done for home DSL users by their ISP. Accordingly, dynamic updating functions for DNS have been defined. In essence, DNS name servers automatically send out updates to other relevant name servers as conditions warrant. telnet locis.loc.gov Trying 140.147.254.3... Connected to locis.loc.gov. Escape character is '^]'. L O C I S: LIBRARY OF CONGRESS INFORMATION SYSTEM To make a choice: type a number, then press ENTER 1 Copyright Information -- files available and up-to-date 2 Braille and Audio -- files frozen mid-August 1999 3 Federal Legislation -- files frozen December 1998 * The LC Catalog Files are available at: http://lcweb.loc.gov/catalog/ 8 Searching Hours and Basic Search Commands Library of Congress General Information 9 10 Library of Congress Fast Facts 12 Comments and Logoff Choice: 9 LIBRARY OF CONGRESS GENERAL INFORMATION LC is a research library serving Congress, the federal government, the library community world-wide, the US creative community, and any researchers beyond high school level or age. On-site researchers request materials by filling out request slips in LC's reading rooms; requesters must present a photo i.d. Staff are available for assistance in all public reading rooms. The following phone numbers offer information about hours and other services: General Research Info: 202-707-6500 Reading Room Hours: 202-707-6400 Exhibits/Tours/Gift Shop: 202-707-8000 Location/Parking: 202-707-4700 Copyright Information: 202-707-3000 Cataloging Products: 202-707-6100 Copyright Forms: 202-707-9100 " fax: 202-707-1334 For information on interlibrary loan, see: http://lcweb.loc.gov/rr/loan/ 12 Return to LOCIS MENU screen Choice:

Figure I.4 A Telnet Session

The Server Hierarchy

The DNS database is distributed hierarchically, residing in DNS name servers scattered throughout the Internet. Name servers can be operated by any organization that owns a domain or subdomain; that is, any organization that has responsibility for a subtree of the hierarchical domain name space. Each name server is configured with a subset of the domain name space, known as a **zone**, which is a collection of one or more (or all) subdomains within a domain, along with the associated RRs. This set of data is called authoritative, because this name server is responsible for maintaining an accurate set or RRs for this portion of the domain name hierarchy. The hierarchical structure can extend to any depth. Thus, a portion of the name space assigned to an authoritative name server can be delegated to a subordinate name server in a way that corresponds to the structure of the domain name tree. For example, a name server corresponds to the domain ibm.com. A portion of that domain is defined by the name watson.ibm.com, which corresponds to the node watson.ibm.com and all of the branches and leaf nodes underneath the node watson.ibm.com.

At the top of the server hierarchy are 13 **root name servers** that share responsibility for the top-level zones (Table I.3). This replication is to prevent the root server from becoming a bottleneck, and for reliability. Even so, each individual root server is quite busy. For example, the Internet Software Consortium reports that its server (F) answers almost 300 million DNS requests daily (www.isc.org/services/public/F-root-server.html). Note that some of the root servers exist as multiple servers that are geographically distributed. When there are multiple root servers with the same name, each has an identical copy of the database for that server and the same IP address. When a query is made to that root server, the IP routing protocol and algorithm directs the query to the most convenient

Server	Operator	Cities	IP Addr
А	VeriSign Global Registry Services	Herndon VA, US	198.41.0.4
В	Information Sciences Institute	Marina Del Rey CA, US	128.9.0.107
С	Cogent Communications	Herndon VA, US	192.33.4.12
D	University of Maryland	College Park MD, US	128.8.10.90
Е	NASA Ames Research Center	Mountain View CA, US	192.203.230.10
F	Internet Software Consortium	Palo Alto CA, US;	IPv4: 192.5.5.241
		San Francisco CA, US	IPv6: 2001:500::1035
G	U.S. DOD Network Information Center	Vienna VA, US	192.112.36.4
Н	U.S. Army Research Lab	Aberdeen MD, US	128.63.2.53
Ι	Autonomica	Stockholm, SE	192.36.148.17
J	VeriSign Global Registry Services	Herndon VA, US	192.58.128.30
K	Reseaux IP Europeens - Network Coordination Centre	London, UK	193.0.14.129
L	Internet Corporation for Assigned Names and Numbers	Los Angeles CA, US	198.32.64.12
М	WIDE Project	Tokyo, JP	202.12.27.33

Table I.3 Internet Root Servers

server, which is generally the nearest server physically. Figure I.5 shows the geographical distribution of the root servers.

Consider a query by a program on a user host for watson.ibm.com. This query is sent to the local server and the following steps occur:

1. If the local server already has the IP address for watson.ibm.com in its local cache, it returns the IP address.



Figure I.5 Geographical Distribution of DNS Root Servers (January 2008)

- 2. If the name is not in the local name server's cache, it sends the query to a root server. The root server in turn forwards the request to a server with an NS record for ibm.com. If this server has the information for watson.ibm.com, it returns the IP address.
- **3.** If there is a delegated name server just for watson.ibm.com, then the ibm.com name server forwards the request to the watson.ibm.com name server, which returns the IP address.

Typically, single queries are carried over UDP. Queries for a group of names are carried over TCP.

Name Resolution

As Figure I.3 indicates, each query begins at a name resolver located in the user host system (e.g., gethostbyname in UNIX). Each resolver is configured to know the name and address of a local DNS name server. If the resolver does not have the requested name in its cache, it sends a DNS query to the local DNS server, which either returns an address immediately or does so after querying one or more other servers. Again, resolvers use UDP for single queries and TCP for group queries.

There are two methods by which queries are forwarded and results returned. Suppose a resolver issues a request to local name server (A). If A has the name/address in its local cache or local database, it can return the IP address to the resolver. If not, then A can do either of the following:

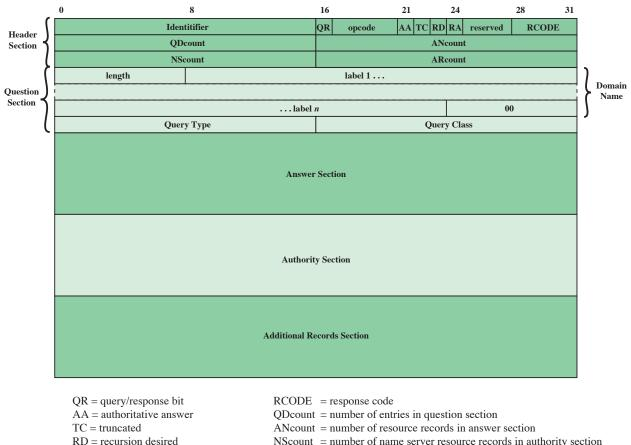
- **1.** Query another name server for the desired result and then send the result back to A. This is known as a **recursive technique**.
- Return to A the address of the next server (C) to whom the request should be sent. A then sends out a new DNS request to C. This is known as the **iterative technique**.

In exchanges between name servers, either the iterative or recursive technique may be used. For requests sent by a name resolver, the recursive technique is used.

DNS Messages

DNS messages use a single format, shown in Figure I.6. There are five possible sections to a DNS message: header, question, answer, authority, and additional records.

The **header section** is always present and consists of the following fields:



NScount = number of name server resource records in authority section ARcount = number of resource records in additional records section

Figure I.6 DNS Message Format

RA = recursion available

- **Identifier:** Assigned by the program that generates any kind of query. The same identifier is used in any response, enabling the sender to match queries and responses.
- Query Response: Indicates whether this message is a query or response.
- **Opcode:** Indicates whether this is a standard query, an inverse query (address to name), or a server status request. This value is set by the originator and copied into the response.
- Authoritative Answer: Valid in a response and indicates whether the responding name server is an authority for the domain name in question.

- **Truncated:** Indicates whether the response message was truncated due to length greater than permitted on the transmission channel. If so, the requestor will use a TCP connection to resend the query.
- **Recursion Desired:** If set, directs the server to pursue the query recursively.
- **Recursion Available:** Set or cleared in a response to denote whether recursive query support is available in the name server.
- **Response Code:** Possible values are: no error, format error (server unable to interpret query), server failure, name error (domain name does not exist), not implemented (this kind of query not supported), and refused (for policy reasons).
- **QDcount:** Number of entries in question section (zero or more).
- **ANcount:** Number of RRs in answer section (zero or more).
- **NScount:** Number of RRs in authority section (zero or more).
- **ARcount:** Number of RRs in additional records section (zero or more).

The **question section** contains the queries for the name server. If present, it typically contains only one entry. Each entry contains the following:

- **Domain Name:** A domain name represented as a sequence of labels, where each label consists of a length octet followed by that number of octets. The domain name terminates with the zero-length octet for the null label of the root.
- **Query Type:** Indicates type of query. The values for this field include all values valid for the Type field in the RR format (Figure I.2), together with some more general codes that match more than one type of RR.
- Query Class: Specifies the class of query, typically the Internet.

The **answer section** contains RRs that answer the question; the **authority section** contains RRs that point toward an authoritative name server; the **additional records section** contains RRs that relate to the query but are not strictly answers for the question.